

PRESSURE MAX WORKING 1 bar [14.5 psi]

MATERIALS		
EXTERNAL PROTECTION	Anodized aluminum	
TERMINALS	Reinforced nylon	
CENTRAL BODY	Transparent polyamide	
FLOAT	Polyamide	
FIXING SCREWS	Zinc-plated steel	
NUTS	Zinc-plated steel	
SEALS	Buna - Viton	

	WORKING TEMPERATURE			
BUNA	BUNA -30 ÷ 90 °C [-22 ÷ 195 °F]			
VITON	-20 ÷ 110 °C [-4 ÷ 230 °F]			

FLUIDS COMPATIBILITY			
MINERAL OILS (1)	HH - HL - HM - HR - HV - HG		
WATER EMULSIONS (1)	HFAE - HFAS		
SYNTHETIC FLUIDS (2)	HS - HFDR - HFDU - HFDS		

(1) With Buna seals

(2) With Viton seals

ACCESSORIES

HL98




TECHNICAL FEATURES

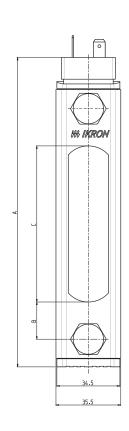
- Visual level indicator
- N.C. electrical contact which switches the signal when the float reaches the minimum level
- High impact resistance
- External protection in anodized aluminum

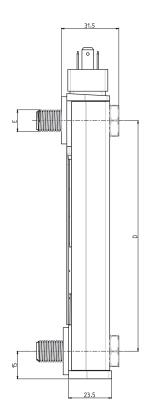


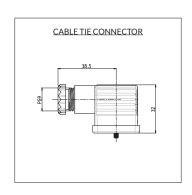


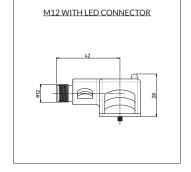
HL98 LEVEL INDICATOR DIMENSIONS











INDICATOR TYPE	WEIGHT	Α	В	С	D	E	F
INDICATOR TIPE	kg [lb]	mm [in]	mm [in]	mm [in]	mm [in]	thread	mm [in]
HL98-20	0,17 [0.37]	170 [6.8]	20,5 [0.82]	86 [3.44]	127 [5.08] -	M10	127 [5.08]
HL76-20	0,17 [0.37]	170 [0.0]	20,3 [0.62]	00 [3.44]	127 [3.06]	M12	127 [3.06]
HL98-30	0,21 [0.46]	294 [11.76]	20,5 [0.82]	213 [8.52]	254 [10.16]	M10	- 254 [10.16]
HL76-30	0,21[0.40]	274[11./0]	20,3 [0.62]	213 [0.32]	234[10.10]	M12	234[10.10]

MOUNTING INSTRUCTIONS

The assembly of the HL 98 level indicators takes place through the built-in screws which must be screwed with a tightening torque of 10 Nm to the corresponding threaded seats on the tank.

After having tightened the two screws supplied, proceed with the connection of the electrical connector.

BUILD YOUR LEVEL INDICATOR

Write	here

	***		_	
1	HL98	INDICATOR TYPE		
			_	
2		DIMENSION		
		Dimension	20	30
3		FIXING SCREWS		
		M 10	T1	T1
		M 12	T2	T2
4		SEALS		
		Buna	В	В
		Viton	V	V
5		CONNECTOR		
		Cable tie	S	S
		M12 with Led	М	М

[▶] For special requests please contact our Sales Department.

SUCTION FILTERS

HF410 HF431/434/437

RETURN FILTERS

HF502/508

HF510

HF532

HF547

HF554

HF570/575/578

SUCTION AND RETURN FILTERS

HF535

HF595

SPIN-ON FILTERS

HF620/625 HF650

MEDIUM AND HIGH PRESSURE FILTERS

HF690

HF705

HF710

HF725

HF735

HF745

III 7 70

HF749

HF760

HAND PUMPS

EP15/25/45 TXA

ACCESSORIES

HB50/70/110/120 AF105/106

HB02/HL91/HL98

CLOGGING INDICATORS

FILTRATION DEVICES

FLUX OIL IK15/50 R15/50



Via C. Prampolini, 2 43044 Lemignano di Collecchio Parma - Italy Phone: +39 0521 304911 info@ikron.it

www.ikron.it



