Model 15S Servo Style Encoder





Ø38.0 mm

Features

- · Very High Performance Economical Encoder
- Low Profile Less Than 25.4 mm Height and 38 mm Diameter
- Extended Temperature Operating Ranges Available
- Up To 12 Pole Commutation Optional (for brushless motor control)

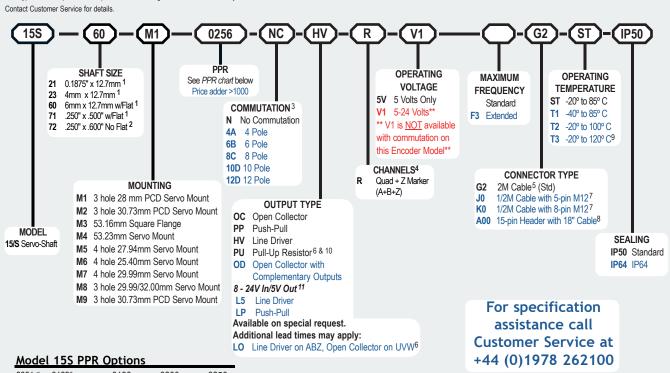
The Model 15S offers a high performance feedback solution in a low profile package, making the Model 15S ideal for commercial and light-duty industrial applications. This industry standard Size 15 (38mm diameter) encoder features a precision bearing set, sealing available to IP64, a durable stainless steel shaft, and a selection of servo, flange, and face mount options. The Model 15S may also be specified with features such as extended operating temperatures from -20 $^{\circ}$ C to +120 $^{\circ}$ C, or up to 12 pole commutation for brushless motor control. The Model 15S features our Opto-ASIC circuitry for a clean, reliable signal. It has a durable, yet economical design making it an ideal encoder for high precision OEM applications.

Common Applications

Servo Motor Control, Robotics, Medical Diagnostic Equipment, Speciality Assembly Machines, Digital Plotters, Printers, Typesetting Equipment

Model 15S Ordering Guide

Blue type indicates price adder options. Not all configuration combinations may be available.



0001 thru	0189*	0198	0200	0250
0256	0300	0315	0360	0400
0500	0512	0580	0600	0750
0800	1000	1024	1200	1250
1500	1800	2000	2048	2500
2540	3000	3600	4000	4096
5000	6000	7200	8192	10,000

^{*} Contact customer service for availability

New PPR values are periodically added to those listed. Contact Customer Service to determine all currently available values. Special disk resolutions are available upon request and may be subject to a one-time NRE fee.

NOTES:

- 1 Only available on models M1, M7 and M8 options call sales for other available options.
- Only available on models M2, M3, M4, M5, M6 and M9 call sales for other available options.
 Not available in all configurations, and not available with V1 Input Voltage. Contact Customer Service for availability.
- 4 Contact Customer Service for non-standard marker gating or phase relationship options
- 5 For non-standard cable lengths contact sales for availability and cost.
- 6 With Input Voltage above 16 Vcc, operating temperature is limited to 85° C. Not available with A00 15 Pin Header option.
- 7 Not available with commutation. 5-pin not available with Line Driver (HV, OD, LO) outputs. Additional cable lengths available. Please consult Customer Service.
- 8 Pin Header available with 5 VDC Input Voltage, HV Line Driver and standard quadrature phasing only. Not available with CE Certification. IP50 sealing option only.
- 9 Only available with 5 Vcc Input Voltage
- 10 Reverse Quadrature not available with PU output type.
- 1 Standard temperature only, Not available with Commutation.

Rev:

Model 15S Servo Style Encoder



Model 15S Specifications

Electrical

Input Current

.5 Vcc ±10% Fixed Voltage 4.75 to 28 Vcc max for temperatures up to Input Voltage 85° C

4.75 to 24 Vcc for temperatures between

85° to 100° C

5V Only for Commutation Encoders

140 mA max (65 mA typical) with no output load

Output Format Incremental- Two square waves in quadrature with channel A leading B for clockwise shaft rotation, as viewed from the

Diagrams

Open Collector- 20 mA max per channel Output Types Push-Pull- 20 mA max per channel

Pull-Up- Open collector with 2.2K ohm Pull-Up 20mA max per channel Line Driver- 20 mA max per channel (Meets RS 422 at 5 Vcc supply)

encoder mounting face. See Waveform

Once per revolution.

401 to 10,000 PPR: Gated to output A

1 to 400 PPR: Ungated See Waveform Diagrams.

Max. Frequency Standard Frequency Response is

200 kHz for PPR 1 to 2540 500 kHz for PPR 2541 to 5000 1 MHz for PPR 5001 to 10,000 Extended Frequency Response (optional)

is 300 kHz for PPR 2000, 2048, 2500,

and 2540

Tested to BS EN61000-6-2; BS EN50081-Noise Immunity

2; BS EN61000-4-2; BS EN61000-4-3; BS FN61000-4-6 BS FN500811

180° (±18°) electrical Symmetry

Quad. Phasing. .90° (±22.5°) electrical .67.5° electrical Min. Edge Sep ...

Within 0.017° mechanical or 1 arc-minute Accuracy

from true position. (for PPR>189)

Commutation. Up to 12 pole. Contact Customer Service

for availability.

Comm. Accuracy 1° mechanical

Mechanical

Max Shaft Speed .8000 RPM. Higher speeds may be achievable, contact Customer Service. Shaft Material Stainless Steel .2.27 Kg max. Rated load of 0.91 Kg to

Radial Shaft Load . 1.36Kg

Axial Shaft Load. 2.27 Kg max. Rated load of 0.91 Kg to

1.36Kg IP50: 3.531 x 10⁻⁴ Nm Starting Torque

IP64: 2.825 x 10⁻³ Nm

2M cable (foil and braid shield, 24 AWG Electrical Conn. conductors non-commutated, 28 AWG

commutated), 5- or 8-pin M12 (12 mm) in-line connector with 2M cable (braid shield), 15-pin Header with 2M Cable

Weight. 100 grams typical

Environmental

-20° to +85° C for standard models Operating Temp.

-40° to +85° C for low temperature option -20° to +100° C for high temperature

option

-20° to +120° C for extreme temperature

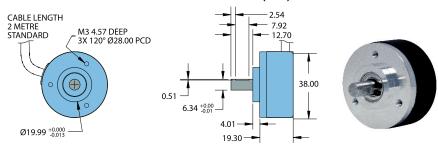
option

-25° to +85° C Storage Temp

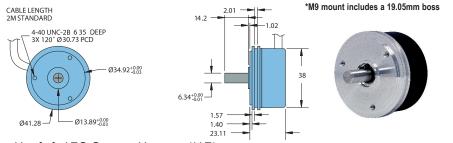
Humidity 98% RH non-condensing Vibration 10 g @ 58 to 500 Hz Shock 80 g @ 11 ms duration

Sealing IP50 standard; IP64 available

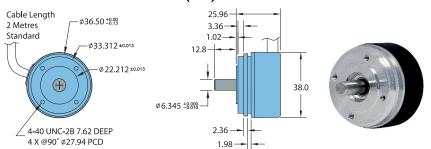
Model 15S Standard Servo Mount (M1)



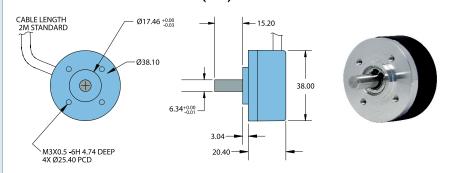
Model 15S Servo Mount M2 & M9*



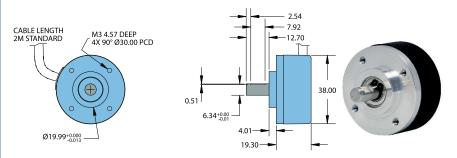
Model 15S Servo Mount (M5)



Model 15S Servo Mount (M6)



Model 15S Servo Mount (M7)



All dimensions are in mm with a tolerance of ± 0.127 mm or ± 0.254 unless otherwise specified

Model 15S Servo Style Encoder

Waveform Diagram

gated to A = 180°

OUTPUT A OUTPUT A

OUTPUT B

OUTPUT B

INDEX Z

OUTPUT V

OUTPUT V

OUTPUT

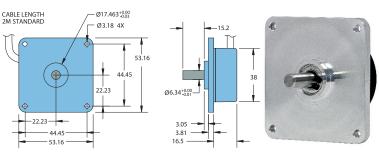
OUTPUTW

COMMUTATION SIGNALS OUTPUT U OUTPUT U

Model 15S Standard Servo Mount (M4)

\oplus 4.75 mm DEEP 4X Ø 25.40 PCD

Model 15S Square Flange (M3)



Wiring Table

ROTATION NOTE: ALL DEGREE REFERENCES ARE ELECTRICAL DEGREES

CLOCKWISE

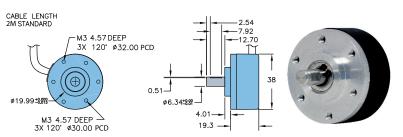
Function	Gland Cable [†] Wire Color	5-pin M12** PP,OC,PU	8-pin M12** HV,OD	8-pin M12** OC,PP,PU	15 Pin Header HV,L5
0 Volts	Black	3	7	7	1
+VCC	White	1	2	2	2
А	Brown	4	1	1	4
A'	Yellow		3		3
В	Red	2	4	4	6
B'	Green		5		5
Z	Orange	5	6	6	7
Z'	Blue		8		8
U	Violet				10
U'	Gray				9
V	Pink				14
V'	Turquoise				13
W	Red/Green				12
W'	Red/Yellow				11
Shield	Bare ¹	Case	Case	8	

*CE: Cable shield (bare wire) is connected to internal case. †Standard cable is 24 AWG conductors with foil and braid shield. **CE: Shield is connected to connector case unless otherwise specified.

15-pin Header

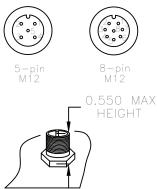


Model 15S Servo Mount (M8)



All dimensions are in mm with a tolerance of ± 0.127 mm or ± 0.254 unless otherwise specified

Connector Pin-Outs



British Encoder Products Has The Solution!



Replacing your encoder has never been simpler.

Model 15S









Our Model 15S has more mounting face options than any other 38mm shaft encoder. A variety of bosses and bolt hole patterns will provide cross-reference adaptability like no other encoder.

Model 15T/15H







Models 15T and 15H are the superior choice for your servo or stepper motor application.
Endurance in High Temperatures, High Resolution Performance,
Commutation, and Flexible Mounting Options make the 15T/H an unbeatable encoder.

Cross References:

The Model 15 can be crossed to many encoders- this is NOT a complete list. Please contact Customer Service for additional offerings and to ensure complete and accurate cross-referencing.

Competitors Model	15S Mounting Face
Automation Dir TRDS	M1
DRC 23	M4
DRC 77L	M4
DRC M2	M3, M4
Dynapar E14	M5
Dynapar E23	M6
Nemicon OEW	M7
Nemicon OVW	M1
Renco RS15	M6
Sumtak IRS3	M1
Tamagawa OIS38	M1
Tekel TK-15	M6
Omron E6B2	M8
Sumtak LBL	M9

Competitors Model	15T/H Flex Mount PCD
DRC 730	FF
DRC 731	FF
DRC H15	SF
DRC T23	FF
Dynapar M14	SC
Dynapar M15	SF
Dynapar M21	SF
Dynapar F14	SB, SF
Renco RHS15	SF
Renco RCM15	SC
Sumtak IRH3	SD
Sumtak IRT3	SD
Sumtak LBK/LDA	FF, SF
Turck 8.3720	SF

For specification assistance call Customer Service at +44 (0)1978 262100